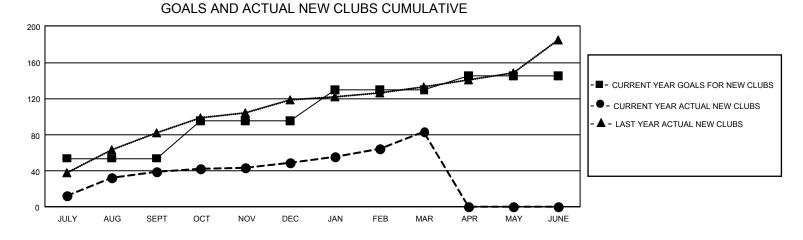


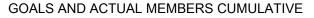
GAT MONTHLY MEMBERSHIP PROGRESS REPORT

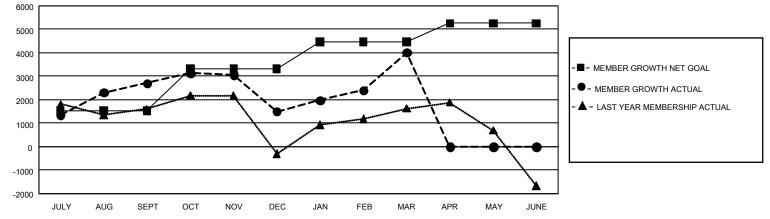
GMT Constitutional Area 6, Group L

REPORT DOES NOT INCLUDE CLUBS IN UNDISTRICTED AREAS.

Clubs				Members			
RESULTS FOR 2022-2023				RESULTS FOR 2022-2023			
QUARTER	NEW CLUB GOAL	NEW CLUBS	DROPPED CLUBS	QUARTER	IEMBER GROWTH NET GOAL	MEMBER GROWTH ACTUAL	DROPPED MEMBERS ACTUAL (including transfers)
JULY/AUG/SEPT	162	39	11	JULY/AUG/SEP	T 1520	5,060	1,242
OCT/NOV/DEC	123	10	44	OCT/NOV/DEC	1800	2,105	2,937
JAN/FEB/MAR	105	34	20	JAN/FEB/MAR	1155	4,453	1,113
APR/MAY/JUNE	45	0	0	APR/MAY/JUNE	790	0	0







	1,247 CLUBS OF 1,804 ADDED 1 OR MORE NEW MEMBERS	GENDER DISTRIBUTION		
		MALE	53,640 (76.87%)	
		FEMALE	16,129 (23.11%)	
DROPPED MEMBERS		NON BINARY	2 (0.00%)	
177		PREFER NOT TO ANSWER	8 (0.01%)	
1,618		TOTAL FAMILY UNIT MEMBERS 30,47		
5,293		FAMILY MEMBERS PAYING HALF DUES 19,0		
		1 OR MORE NEW MEMBERS 177 1,618 3,498 CLICK HERE FOR CUMULATIVE MEMBERSHIP	1 OR MORE NEW MEMBERS MALE FEMALE FEMALE NON BINARY PREFER NOT TO ANSWER 1,618 TOTAL FAMILY UNIT MEMBERS 3,498 CLICK HERE FOR 5,293 CUMULATIVE MEMBERSHIP	